# **Turret Series LED**

How You Round Out the Ultimate Line of Industrial LED Lighting



# WHEN YOU WANT TO GO ROUND, CALL IN THE BIG GUNS.

Round fixtures have their advantages. You don't have to worry about orientation. So, you can expedite installation. But don't sacrifice performance or longevity for convenience. With the Turret Series, you get that ideal combination of all three.



## Military-Grade for Added Reliability

What does Tactik Military-Grade look like? Try a heat rating of up to 203°F with no fall-off in lumen output as temperatures approach the rated limit.



## Keep Your Cool with a Remote Driver

Tactik features remote drivers to prevent unwanted heat build-up, extending fixture life. They also allow lighting layouts to be easily adjusted to plant floor updates – without costly re-gridding.



## 4 Week Lead Time

Our innovative modular design and advanced manufacturing capabilities allow us to ship all orders, even customizations, in 4 weeks.





# **Turret Series LED**

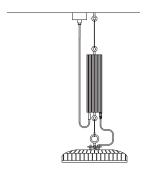
**Round Made Right** 

## ENHANCE COOLING AND ELIMINATE RE-GRIDDING HEADACHES

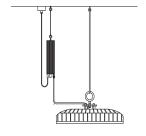
With leading competitive units, the LED driver is inside the light, which results in a lot of heat. However, the Turret Series features remotely mounted drivers.

This approach helps keep the operating temperatures inside the fixture lower. It also allows more effective cooling of the driver, safeguarding the integrity of the driver as well as the LED light itself.

Should changes in plant floor layout dictate the need to alter fixture placement, this can be accomplished quickly and easily without re-gridding hassles. Simply change out the power cord for one of suitable length to reach the new location of the light.



Minimum Footprint

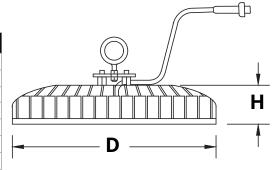


Driver Adjacent



### PRODUCT WATTAGE & DIMENSIONS

| WATTAGE   | STANDARD TEMPERATURE       | HIGH TEMPERATURE           |
|-----------|----------------------------|----------------------------|
| 100 Watts | 11" Diameter x 1.9" Height | 11" Diameter x 1.9" Height |
| 150 Watts | 11" Diameter x 1.9" Height | 16" Diameter x 2.2" Height |
| 200 Watts | 16" Diameter x 2.2" Height | 16" Diameter x 2.2" Height |
| 250 Watts | 16" Diameter x 3.5" Height | 18" Diameter x 3.5" Height |
| 300 Watts | 18" Diameter x 3.5" Height | 18" Diameter x 3.5" Height |
| 350 Watts | 18" Diameter x 3.5" Height | N/A                        |
| 400 Watts | 18" Diameter x 3.5" Height | N/A                        |





3115 N 21<sup>st</sup> Street, Suite 2, Sheboygan, WI 53083 920-287-3840

### **SPECIFICATIONS**

| Power Factor                  | >0.9                          |
|-------------------------------|-------------------------------|
| Input Voltage                 | 120/277V & 347/480V           |
| Performance                   | Up to 163 lm/W                |
| Operational Temperature       | 40°F to 185°F (-40°C to 85°C) |
| Distribution                  | 120°                          |
| Mount Type                    | Suspension                    |
| Available Wattages1           | 100W, 150W, 200W, 250W, 300W  |
| Kelvin Temperature            | 4000K, 5000K                  |
| Color Rendering Index (4000K) | >70                           |
| Color Rendering Index (5000K) | >90                           |

### **FEATURES**

- > Up to 185°F (85°C)
- > Patent-pending remote driver minimizes fixture operating temperature and allows fixture to evolve with changing plant floor demands with no re-gridding required
- > Inventronics Drivers with less than 1% failure rate

TURRET ORDERING INFORMATION

- > Dimmable 0-10V
- > In-series transient voltage surge suppressor (TVSS) protects fixture against failure due to dirty power and power supply surges
- > Includes 10 Year Module Warranty
- > Optional motion sensor. Choose from standard by Wattstopper with L7 lens (fig 1.1 & fig 1.2\*), or Internet of Things (IOT) by Enlighted Sensors (fig 1.3).
- > UL 1598 listed

> IP65 rated



### **LUMINOUS OUTPUT & DIMENSIONS**

| WATTS     | LUMENS        | DIAMETER  |  |  |  |
|-----------|---------------|-----------|--|--|--|
| 100 Watts | 13,940 lumens | 11 inches |  |  |  |
| 150 Watts | 22,180 lumens | 16 inches |  |  |  |
| 200 Watts | 32,730 lumens | 16 inches |  |  |  |
| 250 Watts | 39,910 lumens | 18 inches |  |  |  |
| 300 Watts | 49,550 lumens | 18 inches |  |  |  |

### **POWER CORD & ACCESSORIES**

| DESCRIPTION                         | PRODUCT NUMBER     |
|-------------------------------------|--------------------|
| 125V, 15 amp, Straight Blade, 6 ft  | PC-PP-125-15-SB-6  |
| 125V, 15 amp, Straight Blade, 12 ft | PC-PP-125-15-SB-12 |
| 125V, 15 amp, Twist Lock, 6 ft      | PC-PP-125-15-TL-6  |
| 125V, 15 amp, Twist Lock, 12 ft     | PC-PP-125-15-TL-12 |
| 125V, 20 amp, Twist Lock, 6 ft      | PC-PP-125-20-TL-6  |
| 125V, 20 amp, Twist Lock, 12 ft     | PC-PP-125-20-TL-12 |
| 250V, 20 amp, Twist Lock, 6 ft      | PC-PP-250-20-TL-6  |
| 250V, 20 amp, Twist Lock, 12 ft     | PC-PP-250-20-TL-12 |
| 277V, 15 amp, Twist Lock, 6 ft      | PC-PP-277-15-TL-6  |
| 277V, 15 amp, Twist Lock, 12 ft     | PC-PP-277-15-TL-12 |
| 277V, 20 amp, Twist Lock, 6 ft      | PC-PP-277-20-TL-6  |
| 277V, 20 amp, Twist Lock, 12 ft     | PC-PP-277-20-TL-12 |
| 480V, 20 amp, Twist Lock, 6 ft      | PC-PP-480-20-TL-6  |
| 480V, 20 amp, Twist Lock, 12 ft     | PC-PP-480-20-TL-12 |
| 600V, 20 amp, Twist Lock, 6 ft      | PC-PP-600-20-TL-6  |
| 600V, 20 amp, Twist Lock, 12 ft     | PC-PP-600-20-TL-12 |
| 600V, Whip, 12ft                    | PC-PP-600-W-12     |
| Turret Hub Hanger 0.5" Male         | 1278-5-M           |
| Turret Hub Hanger 0.75" Male        | 1278-75-M          |
| Turret Hub Hanger 0.5" Female       | 1275-5-F           |
| Turret Hub Hanger 0.75" Female      | 1278-75-F          |

\*All Motion sensor purchases come as a set, including a motion sensor and an L7 Wattstopper lens.

## SAMPLE ORDER NUMBER: TUR-5-100-40-1-6-1-1-X-X-1 REMOTE

MOTION

BATTERY

### **SERIES** WATTAGE KELVIN **OPTICS** LENS FINISH DLC VOLTAGE CABLE **SENSOR BACKUP** TUR-5 High Temp 100- (100W) 1- 120/277V X- Integrated Driver 40- (4000K) 1- No 6- Flat Tempered Glass Clear 1- Black X- No X- No 1- Standard 150- (150W) 50- (5000K) 4- 347/480V 1- 3' 1- Standard\* 2- Premium 2- 10' 200- (200W) 2- IOT\* 250- (250W) 3- 25'

300- (300W) 4- 50' 5-100 6- 150' 7-200 8- 250 9- 500'

DRIVER

<sup>\*</sup> Motion Sensor information: Standard (1) features sensors by Wattstopper with L7 lens. Internet of Things or IOT, (2) features sensors by Enlighted Sensors \*\* Fixture includes a 6 foot Whip Plug N Play Cord. For additional cord options, please see the Power Cord Table referenced above for ordering information.



## **Turret Series LED**

## **Standard Temperature Specifications**

## **SPECIFICATIONS**

| Power Factor>0.9                                     |
|--|
| Input Voltage 120/277V & 347/480V                    |
| PerformanceUp to 163 lm/W                            |
| Operational Temperature40°F to 125°F (-40°C to 52°C) |
| Distribution   |
| Mount Type Suspension                                |
| Available Wattages100W, 150W, 200W, 250W,            |
| 300W, 350W, 400W                                     |
| Kelvin Temperature4000K, 5000K                       |
| Color Rendering Index (4000K)>70                     |
| Color Rendering Index (5000K)>90                     |

### **FEATURES**

- > Up to 125°F (52°C)
- > Patent-pending remote driver minimizes fixture operating temperature and allows fixture to evolve with changing plant floor demands with no re-gridding required
- > Inventronics Drivers with less than 1% failure rate
- > Dimmable 0-10V
- > In-series transient voltage surge suppressor (TVSS) protects fixture against failure due to dirty power and power supply surges
- > Includes 10 Year Module Warranty
- > Optional motion sensor. Choose from standard by Wattstopper with L7 lens (fig 1.1 & fig 1.2\*), or Internet of Things (IOT) by Enlighted Sensors (fig 1.3).
- > UL 1598 listed
- > IP65 rated



## **LUMINOUS OUTPUT & DIMENSIONS**

| WATTS     | LUMENS        | DIAMETER  |  |  |
|-----------|---------------|-----------|--|--|
| 100 Watts | 14,400 lumens | 11 inches |  |  |
| 150 Watts | 22,180 lumens | 11 inches |  |  |
| 200 Watts | 32,730 lumens | 16 inches |  |  |
| 250 Watts | 39,910 lumens | 16 inches |  |  |
| 300 Watts | 49,550 lumens | 18 inches |  |  |
| 350 Watts | 57,973 lumens | 18 inches |  |  |
| 400 Watts | 66,050 lumens | 18 inches |  |  |

### **POWER CORDS & ACCESSORIES**

| DESCRIPTION                         | PRODUCT NUMBER     |
|-------------------------------------|--------------------|
| 125V, 15 amp, Straight Blade, 6 ft  | PC-PP-125-15-SB-6  |
| 125V, 15 amp, Straight Blade, 12 ft | PC-PP-125-15-SB-12 |
| 125V, 15 amp, Twist Lock, 6 ft      | PC-PP-125-15-TL-6  |
| 125V, 15 amp, Twist Lock, 12 ft     | PC-PP-125-15-TL-12 |
| 125V, 20 amp, Twist Lock, 6 ft      | PC-PP-125-20-TL-6  |
| 125V, 20 amp, Twist Lock, 12 ft     | PC-PP-125-20-TL-12 |
| 250V, 20 amp, Twist Lock, 6 ft      | PC-PP-250-20-TL-6  |
| 250V, 20 amp, Twist Lock, 12 ft     | PC-PP-250-20-TL-12 |
| 277V, 15 amp, Twist Lock, 6 ft      | PC-PP-277-15-TL-6  |
| 277V, 15 amp, Twist Lock, 12 ft     | PC-PP-277-15-TL-12 |
| 277V, 20 amp, Twist Lock, 6 ft      | PC-PP-277-20-TL-6  |
| 277V, 20 amp, Twist Lock, 12 ft     | PC-PP-277-20-TL-12 |
| 480V, 20 amp, Twist Lock, 6 ft      | PC-PP-480-20-TL-6  |
| 480V, 20 amp, Twist Lock, 12 ft     | PC-PP-480-20-TL-12 |
| 600V, 20 amp, Twist Lock, 6 ft      | PC-PP-600-20-TL-6  |
| 600V, 20 amp, Twist Lock, 12 ft     | PC-PP-600-20-TL-12 |
| 600V, Whip, 12ft                    | PC-PP-600-W-12     |
| Turret Hub Hanger 0.5" Male         | 1278-5-M           |
| Turret Hub Hanger 0.75" Male        | 1278-75-M          |
| Turret Hub Hanger 0.5" Female       | 1278-5-F           |
| Turret Hub Hanger 0.75" Female      | 1278-75-F          |

<sup>\*</sup>All Motion sensor purchases come as a set, including a motion sensor and an L7 Wattstopper lens.

## TURRET ORDERING INFORMATION

## SAMPLE ORDER NUMBER: TUR-6-100-40-1-2-1-1-1-X-X-1

| SERIES         | WATTAGE     | KELVIN      | OPTICS | LENS                         | FINISH   | DRIVER<br>VOLTAGE | REMOTE<br>CABLE      | MOTION<br>SENSOR | BATTERY<br>BACKUP | DLC         |
|----------------|-------------|-------------|--------|------------------------------|----------|-------------------|----------------------|------------------|-------------------|-------------|
| TUR-6 Std Temp | 100- (100W) | 40- (4000K) | 1- No  | 2- Flat Poly Clear           | 1- Black | 1- 120/277V       | X- Integrated Driver | X- No            | X- No             | 1- Standard |
|                | 150- (150W) | 50- (5000K) |        | 6- Flat Tempered Glass Clear |          | 4- 347/480V       | 1- 3'                | 1- Standard*     | 1- Yes            | 2- Premium  |
|                | 200- (200W) |             |        |                              |          |                   | 2- 10'               | 2- IOT*          |                   |             |
|                | 250- (250W) |             |        |                              |          |                   | 3- 25'               |                  |                   |             |
|                | 300- (300W) |             |        |                              |          |                   | 4- 50'               |                  |                   |             |
|                | 350- (350W) |             |        |                              |          |                   | 5-100'               |                  |                   |             |
|                | 400- (400W) |             |        |                              |          |                   | 6- 150'              |                  |                   |             |
|                |             |             |        |                              |          |                   | 7- 200'              |                  |                   |             |
|                |             |             |        |                              |          |                   | 8- 250'              |                  |                   |             |
|                |             |             |        |                              |          |                   | 9- 500'              |                  |                   |             |

<sup>\*</sup> Motion Sensor information: Standard (1) features sensors by Wattstopper with L7 lens. Internet of Things or IOT, (2) features sensors by Enlighted Sensors

<sup>\*\*</sup> Fixture includes a 6 foot Whip Plug N Play Cord. For additional cord options, please see the Power Cord Table referenced above for ordering information.





## Veteran owned, so you can be confident we have your back





## Tactik Labs is your added assurance of reliability.

Our LED lighting is designed to a higher standard. So is our validation process. At our in-house lab testing facility, our products undergo rigorous testing to provide you every assurance possible that all Tactik LED lighting will perform and last as promised. While others may talk about performance and reliability in harsh environments, Tactik Labs documents it.

## Protecting you is second nature to us.

We protect distributors and customers with a 10-year warranty standard for added peace of mind. Plus, service after the sale includes a proactive warranty process – replacement is shipped immediately if a problem is identified and defective product is returned in its original box.





3115 N 21st Street, Suite 2, Sheboygan, WI 53083 920-287-3840 • sales@tactik.com

tactiklighting.com









